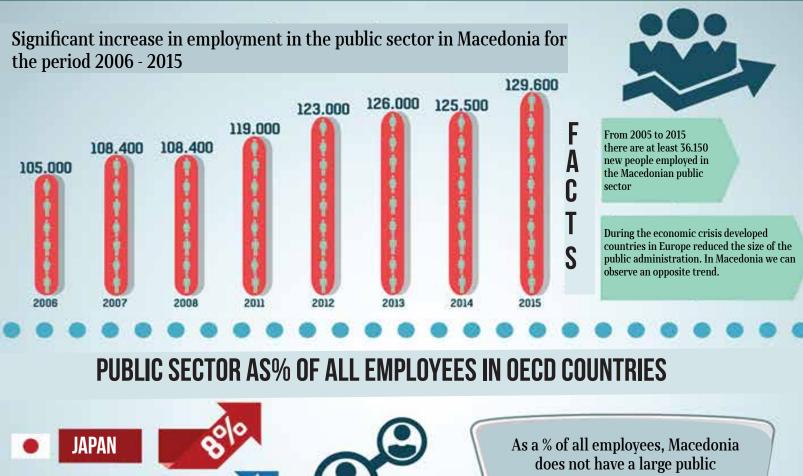
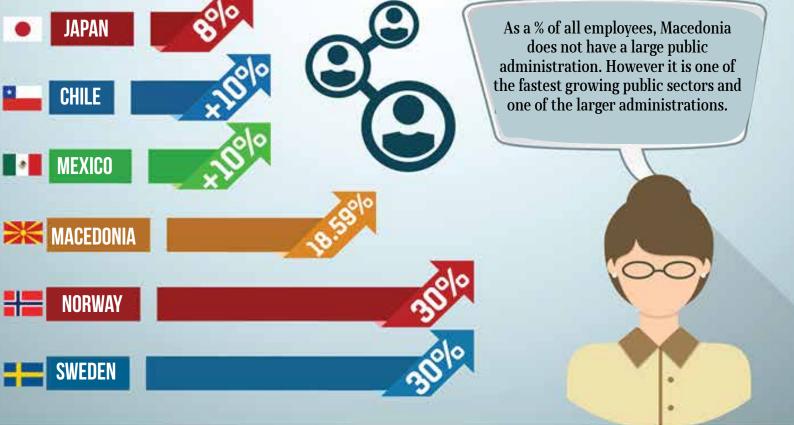




HOW MANY EMPLOYEES ARE THERE IN THE PUBLIC ADMINISTRATION OF THE REPUBLIC OF MACEDONIA?











HOW MUCH DOES THE PUBLIC ADMINISTRATION COST?

The largest share of total government spending in Total government spending in 2015 as % of GDP Europe in 2015 as % of GDP MACEDONIA 33% **FINLAND** 34.3% **FRANCE** 38.7% BULGARIA 56.8% 44.1% **DENMARK SERBIA** 44.7% 53% BOSNIA AND HERZEGOVINA 46.8% **BELGIUM** CROATIA 47.5% Macedonia is below the average of total government spending as a share of GDP compared to the countries in the region. The increase of employment in the public administration does not follow the development of economic sector Number of 140 employees 120 100 80 Gross external debt as % from GDP) /14 60 40 20 0 GNP -20 Rates of real growth 2006 2007 2008 2011 2012 2013 2014 2015 2009 2010

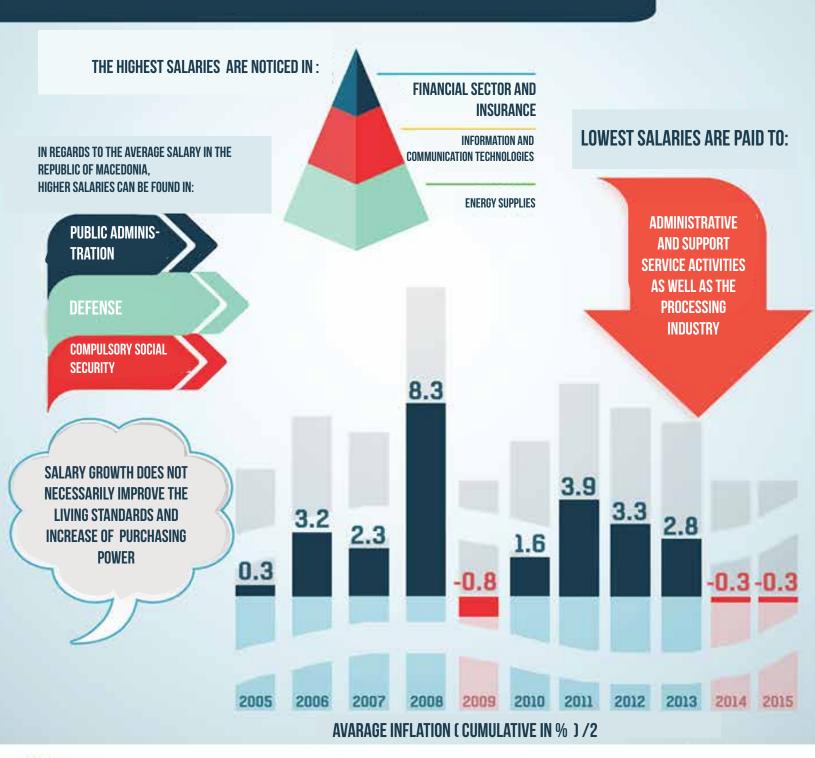






WHAT IS THE EARNING IN THE PUBLIC ADMINISTRATION?

From 2005 to 2015 we can notice a general increase of the salaries in all sectors in the Republic of Macedonia





British Embassy Skopje supported the preparation of this material, within the project Monitoring Administrative Justice. The content of this material does not necessarily reflect the position or the opinions of the British Embassy.

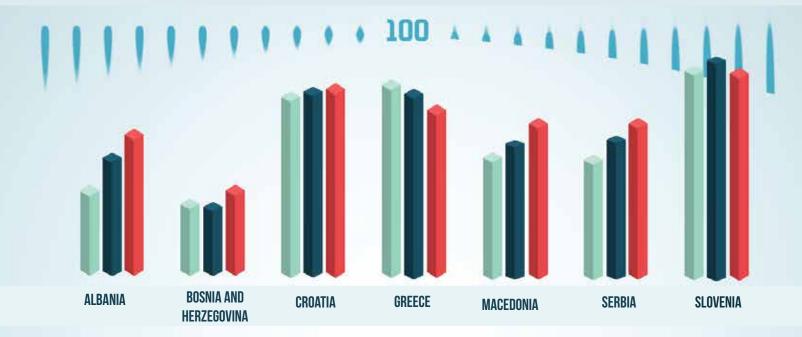




WHAT IS THE PERCEPTION ON THE QUALITY OF WORK OF THE PUBLIC ADMINISTRATION IN THE REPUBLIC OF MACEDONIA COMPARED TO THE REGION?



I PERCENTILE RANK ON A SCALE FROM 0 TO 100 J









LOWEST SCORES

BIGGEST IMPROVEMENT







MACEDONIA AND SERBIA SHOW IMPROVEMENT IN THE PERCEPTION OF GOVERNMENT EFFECTIVENESS. However, the level is not satisfactory compared to other balkan countries - members in the Eu.

